Implications related to Bank's Customers Satisfaction (The case of Albanian banks grouped by the origin of shareholder's capital)

ORKIDA ILOLLARI Faculty of Economy, Mediterranean University of Albania Blv. Gjergj Fishta, Nr.52, Postal code 1023, Tirana ALBANIA

MANUELA MEÇE Faculty of Applied and Economic Sciences, Albanian University ALBANIA

ARTUR RIBAJ Faculty of Economics, Tirana University ALBANIA

Abstract: This study focuses on the much debatable issue of customer satisfaction (quality matching expectations) in the banking system, as for banks are the main actors of the Albanian financial system. In fact, the customer satisfaction in the banking sector is an important criterion for customer to differentiate and build their loyalty toward the bank, consequently increasing the odds for loyal customers towards more than a service of the bank. Previous studies and research suggest that consumer perceptions and their expectations are likely to differ as per their customer satisfaction. This particular study examines implications related to bank's customers satisfaction for Albanian banks which for study purpose are grouped in two different clusters based on the origin of shareholder's capital. Satisfied customers are an important advantage for any business likewise banks. The difference is made by customer satisfaction and loyalty created through some components on the behavior of bankers serving to their customers. The SERVQUAL model that is the pillar of this article methodology, whereas structured and semi structured questionnaire is the instrument for performing the survey. A sample of 246 respondents which are banks customers from cluster 1 (local capital origin) is used for the qualitative research. The results of this study help bankers in order to maintain their business indicators in a highly competitive market and other stakeholders for identifying the implications faced in the banking industry in Albania. To achieve this, the Bank must conduct frequent research regarding customer expectations and respond to customer complaints with precise corrective actions.

Key Words: Bank; Customer Satisfaction; Customer Behavior; Banking Services/products; trust

Received: July 7, 2021. Revised: February 16, 2022. Accepted: March 4, 2022. Published: March 18, 2022.

1 Introduction

In European countries two-thirds of the workforce are employed in the service sector and contribution to the economy is higher from this than all sectors [1]. The service industry, where banking is part of, plays a pivotal part in the economic advancement and wealth creation for developing countries. Banking

offers an economic turnover of about 70% of the economic growth [2].

Most high-income countries are post-industrialized, therefore switching the ranking by importance in favor of services then production. This development trend has lessened the demand for natural inputs but increased the demand for human and intellectual capital – meaning a higher demand for educated

employees and less pressure on national resources and over the global environment [2].

The number of businesses and size of service sector are not the only change for service as their dimensions and variety are experiencing a fast-paced change. Technological advancements are interacting with the sector by distancing the customer from the service provider making it difficult to understand and predict the customer satisfaction or implement corrective action to improve it on the site. Employees overpass some service process flaws by using the direct connection and personal trust build with some of the bank clients. Mass marketing and mass consumption can be considered the milestone of such change – the direct relations with the customer – resulting in lowering the price and the assortment of services offered to many customers [3].

2 Methodology

Because of its intangibility, service quality is an abstract concept that is difficult to be accurately measured - sensitivity increases the customers 'sense of risk compared to tangible goods [4]. In 1985, Parasuraman, Zeithamal & Berry developed a theory called SERVQUAL. To date, this model has been widely adopted and used globally to measure consumer perception of service quality in a spectrum of service industries [5]. Thus, customer expectation and their perception of service quality will be assessed based on 5 dimensions of SERVQUAL. Those 5 dimensions are Reliability dimension; Responsiveness; Assurance dimension; Empathy and Tangibles dimension.

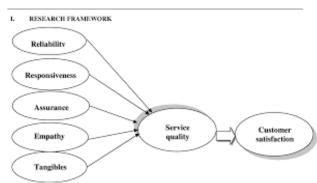


Fig. 1: Managing Service Quality: Dimensions of service quality

Whereas the Process dimension - Electronic Services is sometime adding to the fundamental dimensions

up in today's banking services [6]. Reliability is considered to be the most important in determining consumer perception of service quality [7].

Another research study concluded that sensitivity and vulnerability were the main determinants of customer satisfaction and had a strong relationship between service quality and customer satisfaction, [8]. This model approved by some critics has been widely adopted to measure service quality and customer satisfaction. The SERVQUAL model is the main instrument used in this paper to measure the quality of service of 2 clusters of banks. The survey consists of 246 questionnaires - a reliable sample - to measure the level of satisfaction for the customer service in the banking system. The structured and semi structured questionnaire is used for a group of respondents which are customers in different banks with local capital origin. The study was conducted specifically to:

- Assess the level of service quality and customer satisfaction by a group of banks and draw conclusions and recommendations for the top management re improvement of the service quality.
- Assess the overall business environment in the elected group of banks, in their branch offices all over Albania.
- Assess staff responsiveness in this group of banks in terms of banking products information, familiarity with customers' demands as well as their capability to sell banking products.
- Assess staff attitudes and behavior towards customers. Based on these objectives the study presents the main Research question: At what extent does the service quality for the bank customer (in this group of banks) affect the increase of customer satisfaction?

Research hypothesis: "The quality of customer service at Bank X affects the customer satisfaction increase; a better service brings higher rate of the customer retention". The group of respondents consists of different categories such as state employees, businesspeople, ordinary citizens, students, etc.

In this study, the interviewed clients were randomly selected in order to measure their level of satisfaction

on the quality of service of clustered commercial banks in Albania. The model applied for determining the service quality is done by measuring the gap between expected service performance and actual service performance. In fact, there have been some shortcomings regarding the theoretical aspect and usage of the SERVQUAL model, as the high level of correlation between the five dimensions of the model can degrade the accuracy of the results. Additionally, there is still limited evidence that the quality of service is measured based on the gap between customer expectations and their perceptions [9].

3 Literature Review

Ouality of Services and Customer Satisfaction. According to Kotler [10], service is any substantially intangible activity or benefit that one party can provide to the other party. Some authors consider the service as any activity which provide customer satisfaction [11]. According to Etzel, Walker, and Stanton [12], services are identifiable and intangible activities that are the primary object of a transaction designed to ensure customer satisfaction. Jobber [13], saw a service as any deed, performance or effort made for the client. According to Palmer [14], services are products that are essentially intangible and cannot be owned. McCarthy and Perrault [15] defined service as an act performed by one party for another. Various authors emphasize that the service is essentially intangible. This means that a service cannot be physically transferred but the client experiences it. The idea of service is therefore focused on the element of changeability and that essentially triggers the desire for customer satisfaction. Services are highly variable as they depend on who provides them, when and where are they offered. For example, although the branches of a particular bank may offer the same service, the quality may differ from branch to branch. Nowadays, companies have learned to take advantage of technology innovations to communicate with their customers, enabling themselves to offer both pricing differentiation and a variety of personalized services [34].

Additionally, the interaction with technology has made it possible for the service sector to receive and store data about customers, making it easier to meet their needs and develop new services according to their preferences [16]. If a business is going to

deliver poor customer service at any time, the result will be customer dissatisfaction. In the U.S. retail banking industry, the banks need to be highly competitive and adapt to providing better quality service and pricing to customers thus creating a positive link between customer value and service sensitivity while competitors provide low quality services. Five parameters / dimensions of service quality significantly affect customer satisfaction and their improvement can effectively impact customer satisfaction [17]. Sudhahar and Selvam [18] have studied the development of the service quality level of the retail banking sector in India by measuring 34 indicators with the help of scaling procedures.

The availability of service operations in banks and the performance of employees are closely related to each other. Service operations directly affect the customer's perception of the bank. Customer satisfaction in today's marketing era is believed to be strongly related to understanding the pattern of consumer interest and purchasing experience. In most of cases banks seek help from outside agencies and various sources to obtain the required information through analysis and research of common consumer behavior. After all, there are several motivating and influential factors even for bank products, that play an important role in persuading a customer to choose a product and the same factors are also responsible for customer satisfaction after the purchasing experience. Consumers prefer products no longer based on their functional characteristics. Products are preferred based on environmental impacts and several other dynamic factors [19]. In journals and articles any can find extreme statements that customer satisfaction always aims to influence the repurchase of products / services which can be achieved through positive word of mouth, while the other extreme statements focus on dissatisfaction that leads to the spread of negative words. Moreover, satisfied customers always suggest others to go for it while dissatisfied customers will also recommend others in large numbers, but in the context of negative marketing, perhaps very dissatisfied customers do not recommend others to use the product [20].

The link between Reliability and Customer Satisfaction. Reliability is defined as the ability to perform the required service accurately as promised to customers [21]. Dealing with any problems in the

services encountered by the customers; performing the services for the first time; keeping track of services provided on time, are the paradigm of reliability in terms of service quality which will greatly affect the level of customer satisfaction [22]. For this study we searched on previous articles from various authors, [39, 40, 41, 42] on the field of reliability in banking industry in Albania and SEE. Services provided to customers by banks like accuracy in fulfilling demands, accuracy in record keeping and quotation, accuracy in billing, time completion of any service are the core elements of reliability that is considered as the most important factor in convincing customers to remain loyal to a particular bank [23].

Relationship between Care and Customer Satisfaction. Care is defined as the knowledge and manners of employees [24]. The effect of care adds up to the service received. Care is also defined as the ability of employees that helped by acquired knowledge, inspires confidence, which in return gives a strong impetus to the level of customer satisfaction. In banking services care means providing financial assistance in a polite and friendly way, ease in accessing account details, convenience within the bank operations, managing problems from an experienced and professional team, which will have favorable results in achieving customer satisfaction [25].

Relationships between Customer Perception and Satisfaction. Iwaarden [24] defines perception as the physical convenience, equipment, and appearance of employees and the management team. Furthermore, it is also defined as the ease in the visibility of the resources needed to provide the service to customers, well-trained employees and the ease of access to written materials such as leaflets, brochures, folders, information books, etc., which have a favorable impact at the level of customer satisfaction. For this study we searched on previous articles from various authors, [43, 44] on the field of customer perception related to lack of financial education in a developing country like Albania. Modern or sophisticated equipment and attractive environment are seen as positive impacts of perception on customer satisfaction in the banking sector [26].

The Relationship Between Customer Sensitivity and Satisfaction. Empathy is defined as the ability to

individually care for customer attention by providing services to customers [24]. Further, it is concluded that doing better than competitors in understanding customer expectations on well-timed provision of the required service, will strongly influence the increase of the customer satisfaction level. Favorable working hours, individualized attention, better understanding of specific customer needs, improved communic ation between management and customers, will have a positive result on customer satisfaction [26].

Relationships between Responsibility and Customer Satisfaction. Zeithaml [21] defined responsibility as the interest shown in providing fast customer service when it is required. Further, it is researched that the desire or willingness of the employee to provide the required service to customers without delays or worries at any time, will strongly affect the level of customer satisfaction [27]. Consumers are satisfied when banks provide individual attention and employees are paying attention to the problems that consumers experience regarding security in banking transactions [28]. The intangibility of the service is usually assumed to make customer assessment of quality more difficult than for tangible products. This view is based on people's natural reluctance to appreciate things they cannot touch. The "ambiguity" of services makes them a much more subjective product. Quality is a matter of how we feel and our unique taste. This dependence on subjective feelings means that what is perceived as high-quality service may vary between individuals [29].

Need and Benefits of Quality Services. The need for quality service is driven by customers, employees as ever-changing/evolving business environment. Consumers, individuals, households, or organizations are increasingly aware of the alternatives of financial services provided, organizations that offer them and of rising service standards. Consequently, expectations increase, and consumers become more critical of the quality of service received and thus companies can be complacent [34]. Furthermore, recognizing the cost and benefits of retaining existing customers with a view to attracting new customers encourages companies' desire to care for existing customers, responding to their needs and problems in developing long-term relationships [30]. Customer retention is more cost effective than attracting new customers. Also, good service quality enhances the corporate

image and can provide isolation from price competition [31].

Customers perceive quality by weighing how well the services provided meet their expectations [32]. Thus, the SERVQUAL model was exercised to assess the perceived quality of customer service. The model measures the gap between customer expectation and customer perception. According to their perception, the quality of the branch network, reliability and sensitivity are the three most important dimensions, when considering the quality of service. Therefore, these dimensions are in fact the most anticipated dimensions - this finding corresponds with "the zone of tolerance" theory [33]. In general, the final result from the SERVOUAL model reveals that, consumers have positive perceptions towards the services provided. In addition, a perceived highquality service will inevitably bring customer satisfaction [34].

Therefore, it is fair to conclude that customers served in clustered banks were satisfied mostly due to Customer Service behavior during this process. Customers identified such behavior as a decent and professional attitude at the bank level, accompanied by efforts to understand the Customers' needs (87%). But there were also episodes of negligence, letting their customers wait or passing them to another bank staff in specific cases.

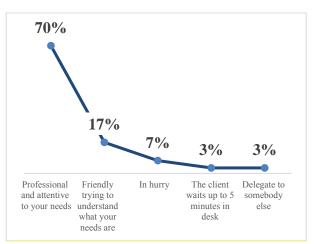


Fig. 2: Customers satisfaction needs and benefits of quality services

4 Analysis

4.1 What are the Perceptions of Customers for the Service in the Banking System?

The "nearby car parking" is considered a weakness point for Banks, in terms of facilitating access to its customers. In 52% of cases, the customers choose to park in a safe area before visiting the bank.



Fig. 3: Perceptions of customers for the facilitating access in the bank

• The design of the bank premises in over 60% of cases did not impacted beyond the average but cleanness and order did have an impact (85%)

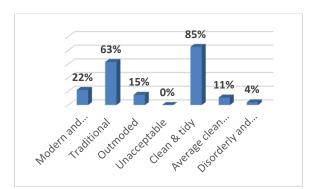


Fig. 4: Customer satisfaction survey

- The leaflets were placed in visible spots at branches, were easy to understand and new in 65% of the cases.
- The security personnel is helpful and friendly in over 80% of the cases.
- Despite the general perception that the offices are small and not very functional (from a customer's perspective), in more than 60% of the cases they are well-maintained and in order.

4.2 Are Customers Satisfied with Banks Customer Service?

If we seek for another perspective, customer satisfaction is based on the evaluation of interactive

processes between customers and service providers, [35] as well as the purchasing behaviour evaluation which is also a result of services [36].

The Grönroos Nordic model [37] incorporated all aspects and was used to support the SERVQUAL model result. The results in the Nordic model show that consumers are satisfied with the functional and technical qualities of services - in other words - using processes and end results have had positive impacts on customer satisfaction. This has been demonstrated by the amount of interviewed consumers who have ranked their satisfaction in "satisfied" and "very satisfied", categories compared to "slightly satisfied", "dissatisfied" and "completely dissatisfied", categories.

In addition, the general term "quality of service" has gained a higher level of satisfaction compared to customer service, both in technical quality and functional quality (availability) [26].

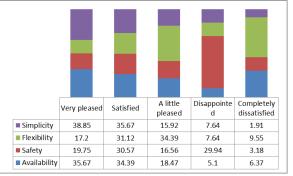


Fig. 5: Level of customer satisfaction regarding the functional quality of services

This result is quite like that in the SERVQUAL model, which shows that most customers are satisfied with the quality of service at Banks, especially with the dimension of service quality. Even though consumers value the quality of services, whereas emotional factors can affect the way they perceive the real services that is provided [38] and according to some other research studies [45, 46] in the field of customers feeling.

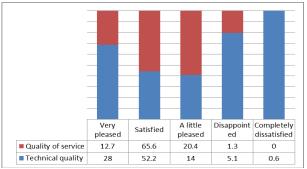


Fig. 6: Level of customer satisfaction regarding the technical quality of services

The survey results confirmed that most consumers are satisfied with the services provided in clustered banks and understanding of banking products and staff selling skills are satisfactory.

The bank employees were respectable, professional, and friendly, trying to understand and be responsive to the customer's needs [31].

Customers know their products and characteristics well enough, but they should be more convincing and persistent in improving their marketing skills. They were very good at describing, but they couldn't successfully create the value offered to customers [33].

(In this case, success refers to introduce the customer to products like accounts, loans, deposits etc.)

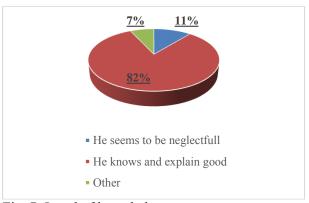


Fig. 7: Level of knowledge

5 Conclusions

1. Bankers need to present continuous improvement in the customer service, so their banks retain or expand the market share. Three dimensions which are tangibles, responsibility, and safety in the

- SERVQUAL model, have not met the expectations of the customers. To achieve some results the bank should place more emphasis on communication skills of front desk employees. Their communication should increase customer confidence. Employees need to flexibly address customer issues with little or no delays and avoid unsatisfactory response.
- 2. The number of employees in the front desk can be increased so the customer issues can be addressed consistently and at the earliest time.
- 3. The relations between the Bank departments should be more efficient so the employees avoid delays and dilemmas in solving the client's requests in due time.
- 4. The bank should try to moderate the information it conveys to the customer, in advance. This means, that the information needs to be compatible with the benefits that consumers identify in advertisements or other communication channels. The bank must comply with the contracts or promises to ensure the credibility of the customers.
- 5. Consumers expect to be the center of attention. Thus, the Bank needs to understand the specific customers' demands or requirements and respond effectively. To achieve this, the Bank must conduct frequent research regarding customer expectations by each segment. Each target group has well-defined requirements for their desired services, understanding these demands, the bank will provide the services accordingly.
- 6. The performance of bank employees should be constantly monitored in order to increase accountability towards customer to avoid mistakes in the customer management.
- 7. The bank should respond to customer complaints with precise corrective actions which should not be vague, as they may cause confusion for customers.

References:

- [1] Jime'nez-Zarco, A.I., Marti'nez-Rui'z, M.P. and Gonza'lez-Benito, O. (2006), "Success factors in new service performance: a research agenda", Marketing Review, Vol. 6, pp. 265-83.
- [2] The OECD report Green Investment Banks: Scaling up Private Investment in Low-carbon, Climate Resilient Infrastructure, December 2015. https://www.oecd.org/environment/greeninvestment-banks.htm

- [3] Joe Peppard. Customer Relationship Management (CRM) in financial services. <u>European Management Journal</u>, 2000, vol. 18, issue 3, 312-327
- [4] J.A. Moon. Reflection in Learning and Professional Development. Theory and Practice. eBook Published1 November 2000. London Routledge publisher, DOI https://doi.org/10.4324/9780203822296, eBook ISBN9780203822296
- [5] Mauri, A. Minazzi, R. Muccio, S. A Review of Literature on the Gaps Model on Service Quality: A 3-Decades Period: 1985–2013. November 2013. International Business Research 6(12) DOI 10.5539/ibr.v6n12p134
- [6] Parasuraman, A., Zeithaml, V.A. and Berry, L.L. (1985), "A conceptual model of service quality and its implication", Journal of Marketing, Vol. 49, Fall.
- [7] Bhat K. Shridhara (2010). Total Quality Management, text and cases. Himalaya Publishing House
- [8] Navaratnaseelan, J, J. Elangkumaran, P. Impact of Service Quality on Customer Satisfaction: A Study on Customers of Commercial Bank of Ceylon PLC Trincomalee District. 3rd International Conference on Management and Economics. At: Faculty of Management and Finance, University of Ruhuna, Sri Lanka. Volume: ISBN 978-955-1507-30-5
- [9] Buttle, F. (1996). SERVQUAL: Review, Critique, Research Agenda. European Journal of Marketing, 30, 8-32. http://www.emeraldinsight.com/doi/abs/10.1108/03090569610105762 https://doi.org/10.1108/03090569610105762
- [10] Kotler, P. Armstrong, G. Principles of marketing. Upper Saddle River, NJ: Prentice Hall, ©1999. Prentice-Hall series in marketing.
- [11] J.P. Cannon. Customer Satisfaction in Transnational Buyer-Supplier Relationships, December 2002, Journal of International Marketing 10(4):1-29
- [12] Fundamentals of Marketing, Michael J. Etzel, Bruce J. Walker, William J. Stanton. McGraw-Hill Education (ISE Editions); 10Rev Ed edition (November 1, 1993)
- [13] D. Jobber, "Principles & Practice of Marketing," 3rd Edition, McGraw-Hill, England, 2001.
- [14] <u>1998</u> A. Palmer, Principles of services marketing, McGraw-Hill, Berkshire (1998)

- [15] E Jerome McCarthy; William D Perreault, Jr. Publisher: Homewood, IL: Irwin, ©1993.
- [16] Chesbrough, H. and Spohrer, J. (2006) A Research Manifesto for Services Science. Communications of the ACM, 49, 35-40. http://dx.doi.org/10.1145/1139922.1139945
- [17] Buell, R.W. Campbell, D. Are Self-Service Customers Satisfied or Stuck? November 2010 Production and Operations Management 19(6):679 697, DOI 10.1111/j.1937-5956.2010.01151.x
- [18] J. Clement Sudhahar and M. Selvam, 2007. Service Quality Scale Development in Indian Retail Banking Sector: An Empirical Investigation. Journal of Applied Sciences, 7: 766-771.
- [19] O. Mont& a. Plepys. Sustainable consumption progress: should we be proud or alarmed? March 2008Journal of Cleaner Production16(4):531-537. DOI:10.1016/j.jclepro.2007.01.009.
- [20] LaBarbera, P. A., & Mazursky, D. (1983). A longitudinal assessment of consumer satisfaction/dissatisfaction: the dynamic aspect of the cognitive process. Journal of marketing research, 20(4), 393-404.
- [21] Zeithaml, V.A., Parasuraman, A., Berry, L.L., 1990. *Delivering Quality Service: Balancing Customer Perceptions and Expectations*, Free Press, New York, NY.
- [22] Jill Sweeney, J. Swait The effects of brand credibility on customer loyalty. <u>UWA Business</u> <u>School</u>, <u>Marketing</u>. 2008. Journal of retailing and consumer services, 15(3), 179-193.
- [23] Yang, Z. and Fang, X. (2004) Online Service Quality Dimensions and Their Relationships with Satisfaction: A Content Analysis of Customer Reviews of Securities Brokerage Services. International Journal of Service Industry Management, 15, 302-326. https://doi.org/10.1108/09564230410540953
- [24] Jos van Iwaarden, Ton van der Wiele, L. Ball, R. Millen: Applying SERVQUAL to Web sites: an exploratory study. 2003 <u>International Journal of Quality & Reliability Management</u> 20(8):919-935. DOI:10.1108/02656710310493634.
- [25] D. M. Sadek, N.S. Zainal, M. Taher, A. Yahya: Service Quality Perceptions between Cooperative and Islamic Banks of Britain. 2010 - <u>American</u> <u>Journal of Economics and Business</u> <u>Administration</u> 2(1)

- [26] A. Anath Anthonisamy, R. Ramesh, B. Prabaharan: Service quality gap analysis in private sector bank a customer perspective December 2010 Research Gate.
- [27] A Parsu Parasuraman, Valarie A. Zeithaml, Leonard L Berry: SERVQUAL: A multiple- Item Scale for measuring consumer perceptions of service quality. Journal of Retailing 1988.
- [28] M. Kumar, A. T. Manshor, F. T. Kee: Determining the Relative Importance of Critical Factors in Delivering the Service Quality of Banks: An Application of Dominance Analysis in SERVQUAL Model. March 2009 Journal of Service Theory and Practice 19(2):211-228. DOI:10.1108/09604520910943198.
- [29] Mcloughlin, C. (2015). When does service delivery improve the legitimacy of a fragile or conflict- affected state? Governance, 28(3), 341-356
- [30] Mike Wright, Trevor Watkins, Christine Ennew
 Marketing Financial Services. 2nd Edition.
 Published1995, London DOI
 https://doi.org/10.4324/9780080938318
- [31] Jill Griffin, Michael Lowenstein: Customer WinBack How to Recapture Lost Customers -- and Keep Them Loyal. January 2001
- [32] Weitz, B., & Wensley, R. (2002). Handbook of Marketing, London: Sage Publications.
- [33] Berry, L, Parasuraman, A., Marketing Services: Competing Through Quality. The Free Press, New York 1991.
- [34] Zeithaml, V. A., Bitner, M. J., &Gremler, D. D. (2006). Service marketing: Integrating customer focus across the firm (4th ed.). New York, NY: McGraw-Hill/Irwin.
- [35] Yi, Y. (1990). A Critical Review of Consumer Satisfaction. In V. A. Zeithaml (Ed.), Review of Marketing 1990 (pp. 68-123). Chicago, IL: American Marketing Association.
- [36] Lovelock, Christopher. Jochen Wirtz, Services Marketing: People, Technology, Strategy (2011,7th Edition), Upper Saddle River, New Jersey: Prentice Hall.
- [37] Gronroos, C. (1984) A Service Quality Model and Its Marketing Implications. European Journal of Marketing, 18, 36-44
- [38] Berndt, A. Brink, A: Customer Relationship Management and Customer Service. Publisher -
- [39] Ribaj A. and Ilollari O., (2019). Asymmetric information versus banks' costumer trust, Albania case linked with SEE countries. WSEAS

- Transactions on Business and Economics, 16, 288–297.
- [40] Cinaj V., Meçe M., Ribaj A., Kadrimi I., (2020). The need for improvement of external audit reports of banks (the case of banks in Albania which mainly belong to EU Banks). WSEAS Transactions on Business and Economics, 17, 539-547. https://doi.org/10.37394/232015.2020.16.55.
- [41] Blerina Banushi, Valbona Cinaj, Artur Ribaj, "The Role of Good Governance in the Performance of a Public Entity (The Case of ARDA)", WSEAS Transactions on Environment and Development, vol. 17, pp. 636-647, 2021.
- [42] Ribaj, A., Mexhuani, F. The impact of savings on economic growth in a developing country (the case of Kosovo). J Innov Entrep 10, 1 (2021). https://doi.org/10.1186/s13731-020-00140-6
- [43] Ribaj A., Meçe M., Cinaj V., Kadrimi I., (2020). Issues related to financial education of youth in a developing country (the case of Albanian youth). WSEAS Transactions on Business and Economics, 17, 140–152. https://doi.org/10.37394/23207.2020.17.16.
- [44] Mexhuani, F. and Ribaj, A., 2018. National Financial Inclusion Strategy for Fighting Against Poverty and Enhancing Sustainable Economic

- Development in Albania. European Journal of Marketing and Economics, 1(2), p.57.
- [45] Ilollari, O., Papajorgji, P., Civici, A. (2020). Understanding client's feelings about mobile banking in Albania. Paper presented at the 2nd Unicart Interdisciplinary International Conference On Management, Tourism And Development Of Territory. 6-7 April 2020, Dubrovnik (Croatia).
- [46] Ilollari, O., Papajorgji, P., S. G., Gere, A., Zemel, Moscowitz, H.R., (2019). Using Mind Genomics to Understand the Specifics of a Customers Mind. Paper presented at the 15th International strategic management conference, June 27-29, 2019, Poznan, Poland.

Creative Commons Attribution License 4.0 (Attribution 4.0 International, CC BY 4.0)

This article is published under the terms of the Creative Commons Attribution License 4.0 https://creativecommons.org/licenses/by/4.0/deed.en_US

Annex

Questionnaire

| Banks with Local Capital | | Banks with Foreign Capital | | | |
|---|---|----------------------------|------------|--|--|
| 1. Is there a Bank branch, at a distance of 100 meters from where you work / live / spend your free time? Yes / No, (result in %) | | | | | |
| Tirana | 63/37 | Tirana | 50/50 | | |
| Provinces | 74/26 | Provinces | 88/12 | | |
| TOTAL | 69/31 | TOTAL | 77/23 | | |
| · | 2. When you drive to the Bank branch: 1. There is a parking space; 2. Park where I find (even in a forbidden place) with the 1 a fine; 3. Park where I need to and walk the distance; 4. Do not park and postpone the visit | | | | |
| Tirana | 31/29/39/1 | Tirana | 17/50/33/0 | | |
| Provinces | 38/34/28/0 | Provinces | 75/19/10/5 | | |
| TOTAL | 35/32/32/1 | TOTAL | 62/15/19/4 | | |

3. How do you assess the appearance of the premises of the Bank branch you are visiting? 1. Looks neat and maintained; 2. Av. 3. Not maintained

| Tirana | 72/22/6 | Tirana | 100/0/0 |
|--|--|---|--|
| Provinces | 74/15/11 | Provinces | 89/11/0 |
| TOTAL | 73/18/9 | TOTAL | 91/9/0 |
| 4. Compare the Bank branc | ch you are visiting with its clos | sest competitors? 1. Much | better; 2. Approximately the same;3. Worse |
| Tirana | 25/60/15 | Tirana | NO DATA |
| Provinces | 11/82/7 | Provinces | NO DATA |
| TOTAL | 17/73/10 | TOTAL | NO DATA |
| 5. Are the Bank's Security S | Staff hospitable? YES/ NO | | |
| Tirana | 80/20 | Tirana | 100/0 |
| Provinces | 95/5 | Provinces | 92/8 |
| TOTAL | 89/11 | TOTAL | 94/6 |
| 6. During the visit to the Eminutes late; 3. Opens more | | orning, it turns out that the | he Bank: 1. Is open to customers; 2. Opens |
| Tirana | 100/0/0 | Tirana | 100/0/0 |
| Provinces | 100/0/0 | Provinces | NO DATA |
| | | | |
| TOTAL | 100/0/0 | TOTAL | 100/0/0 |
| 7. During the visit to the Ba | ank branch at 14.50, it turns o | out that the Bank: 1. It is s | still open for customers; 2. The door is close |
| 7. During the visit to the Bathere are customers in pren | ank branch at 14.50, it turns onises; 3. The door is closed and | out that the Bank: 1. It is s d there are no customers in | still open for customers; 2. The door is close n premises |
| 7. During the visit to the Bathere are customers in pren | ank branch at 14.50, it turns on the door is closed and 78/22/0 | out that the Bank: 1. It is s d there are no customers in Tirana | still open for customers; 2. The door is close n premises 62/32/6 |
| 7. During the visit to the Bathere are customers in pren Tirana Provinces | ank branch at 14.50, it turns on the door is closed and 78/22/0 91/9/0 | out that the Bank: 1. It is so there are no customers in Tirana Provinces | still open for customers; 2. The door is closed premises 62/32/6 100/0/0 |
| 7. During the visit to the Bathere are customers in pren Tirana Provinces TOTAL | ank branch at 14.50, it turns on the second and the | out that the Bank: 1. It is so there are no customers in Tirana Provinces TOTAL | still open for customers; 2. The door is closed a premises 62/32/6 100/0/0 83/15/2 |
| 7. During the visit to the Bathere are customers in prentium. Tirana Provinces TOTAL 8. When you call the Bank | ank branch at 14.50, it turns on the second and the | out that the Bank: 1. It is so there are no customers in Tirana Provinces TOTAL the phone? 1. Yes, immedian | still open for customers; 2. The door is closed premises 62/32/6 100/0/0 83/15/2 ately; 2. Must call 2-3 times; 3. No one answer |
| 7. During the visit to the Bathere are customers in pren Tirana Provinces TOTAL | ank branch at 14.50, it turns on the second and the | out that the Bank: 1. It is so there are no customers in Tirana Provinces TOTAL | still open for customers; 2. The door is closed a premises 62/32/6 100/0/0 83/15/2 |
| 7. During the visit to the Bathere are customers in prentium. Tirana Provinces TOTAL 8. When you call the Bank | ank branch at 14.50, it turns on the second and the | out that the Bank: 1. It is so there are no customers in Tirana Provinces TOTAL the phone? 1. Yes, immedian | still open for customers; 2. The door is closed premises 62/32/6 100/0/0 83/15/2 ately; 2. Must call 2-3 times; 3. No one answer |
| 7. During the visit to the Bathere are customers in prentium. Tirana Provinces TOTAL 8. When you call the Bank I | ank branch at 14.50, it turns on the second and the | out that the Bank: 1. It is so there are no customers in Tirana Provinces TOTAL the phone? 1. Yes, immediant | still open for customers; 2. The door is closed premises 62/32/6 100/0/0 83/15/2 ately; 2. Must call 2-3 times; 3. No one answer 100/0/0 |
| 7. During the visit to the Bathere are customers in prentitional Provinces TOTAL 8. When you call the Bank I Tirana Provinces TOTAL 9. How do you assess the en | ank branch at 14.50, it turns on the second and 18/22/0 91/9/0 87/13/0 branch, does anyone answers 183/9/8 91/5/4 | out that the Bank: 1. It is so there are no customers in Tirana Provinces TOTAL the phone? 1. Yes, immedia Tirana Provinces TOTAL a you visited? | still open for customers; 2. The door is closed premises 62/32/6 100/0/0 83/15/2 ately; 2. Must call 2-3 times; 3. No one answer 100/0/0 NO DATA |
| 7. During the visit to the Bathere are customers in prentitional Provinces TOTAL 8. When you call the Bank I Tirana Provinces TOTAL 9. How do you assess the en | ank branch at 14.50, it turns on the second and the | out that the Bank: 1. It is so there are no customers in Tirana Provinces TOTAL the phone? 1. Yes, immedia Tirana Provinces TOTAL a you visited? | still open for customers; 2. The door is closed premises 62/32/6 100/0/0 83/15/2 ately; 2. Must call 2-3 times; 3. No one answ 100/0/0 NO DATA |
| 7. During the visit to the Bathere are customers in prentitional Provinces TOTAL 8. When you call the Bank It Tirana Provinces TOTAL 9. How do you assess the entity Business type environments | ank branch at 14.50, it turns on the second and 78/22/0 91/9/0 87/13/0 branch, does anyone answers to 83/9/8 91/5/4 88/7/5 vironment of the Bank branch, t; 2. Modern and stylish; 3. (| out that the Bank: 1. It is so there are no customers in Tirana Provinces TOTAL the phone? 1. Yes, immediation Tirana Provinces TOTAL h you visited? Outdated; 4. Unacceptable | still open for customers; 2. The door is closed premises 62/32/6 100/0/0 83/15/2 ately; 2. Must call 2-3 times; 3. No one answ 100/0/0 NO DATA 100/0/0 |
| 7. During the visit to the Bathere are customers in prentitional Provinces TOTAL 8. When you call the Bank It Tirana Provinces TOTAL 9. How do you assess the end. Business type environment | ank branch at 14.50, it turns on the second and 78/22/0 91/9/0 87/13/0 branch, does anyone answers to 83/9/8 91/5/4 88/7/5 vironment of the Bank branch at; 2. Modern and stylish; 3. 0 62/12/25/1 | out that the Bank: 1. It is so there are no customers in Tirana Provinces TOTAL the phone? 1. Yes, immediation Tirana Provinces TOTAL n you visited? Outdated; 4. Unacceptable Tirana | still open for customers; 2. The door is closed premises 62/32/6 100/0/0 83/15/2 ately; 2. Must call 2-3 times; 3. No one answ 100/0/0 NO DATA 100/0/0 |

TOTAL

Tirana

Provinces

88/11/1/1

53/6/41

67/5/28

A Cashier was missing from her post all the time

| Tirana | 68/26/6 | Tirana | 83/17/0 | |
|---|---|-----------------------------|---|--|
| Provinces | 86/9/5 | Provinces | 74/26/0 | |
| TOTAL | 79/16/5 | TOTAL | 76/24/0 | |
| 11. How do you assess the e | nvironment of the Bank branc | ch you visited? 1.Functiona | al; 2. Not functional | |
| Tirana | 99/1 | Tirana | 67/33 | |
| Provinces | 97/3 | Provinces | 89/11 | |
| TOTAL | 98/2 | TOTAL | 84/16 | |
| | | | u or one of the customers have questions? 1. loyee to explain to you; 4. Someone from the | |
| Tirana | 56/34/3/7 | Tirana | 50/50/0/0 | |
| Provinces | 61/28/5/5 | Provinces | 41/34/25/0 | |
| TOTAL | 59/30/4/6 | TOTAL | 35/45/20/0 | |
| | ou visited, the promotional attaff; 3. There is no leaflet or o | | s are: 1. Easily identifiable and on the re | |
| Tirana | 97/3/0 | Tirana | 100/0/0 | |
| Provinces | 95/5/0 | Provinces | 100/0/0 | |
| TOTAL | 96/4/0 | TOTAL | 100/0/0 | |
| 14. Are promotional and informational materials easily understandable? 1. Yes very understandable; 2. Somewhat understand 3. Very technical to understand; 4. Confusing | | | | |
| Tirana | 74/26/0/0 | Tirana | 33/67/0/0 | |
| Provinces | 85/13/3/0 | Provinces | 78/22/0/0 | |
| TOTAL | 80/18/2/0 | TOTAL | 67/33/0/0 | |
| 15. Promotional and informational materials are: 1. New; 2. Used; 3. Very used; 4. Destroyed and torn | | | | |
| Tirana | 78/21/1/0 | Tirana | 100/0/0/0 | |
| Provinces | 94/6/0/1 | Provinces | 95/5/0/0 | |

| TOTAL | 61/5/33 | TOTAL | 73/9/10 |
|-------|---------|-------|---------|
| | | | |

Tirana

Provinces

TOTAL

16. Your attention is focused on the Cashier, when you notice: 1. Other employees are there; 2. The Cashier staff comes and go

96/4/0/0

83/0/17

69/13/19

17. From the way you and your customers are served, which do you identify as the most worrying element of service? 1. The Cashows up and leaves from one moment to the next; 2. The Cashier starts a conversation with a friendly client, 3. A Ma intervenes by giving the cashier an important task; 4. The Cashier is having a conversation with the colleague at the adjacent 5. Cashiers are diligently doing their tasks

| Tirana | 4/3/6/2/85 | Tirana | 40/0/10/10/40 | |
|--|--------------------------------|--------------------------|--|--|
| Provinces | 9/2/3/6/80 | Provinces | 38/0/12/12/38 | |
| TOTAL | 7/2/4/5/82 | TOTAL | 39/0/11/11/39 | |
| 18. List in order of frequen | cy the above concerns in desce | ending order 1,2,3,4 | | |
| Tirana | 0/25/25/50 | Tirana | 0/17/50/33 | |
| Provinces | 40/7/33/20 | Provinces | 0/17/50/33 | |
| TOTAL | 32/11/32/25 | TOTAL | 0/17/50/33 | |
| 19. Does the Cashier asks fo | or your ID while at their desk | ? YES/NO | | |
| Tirana | 97/3 | Tirana | 100 | |
| Provinces | 93/7 | Provinces | 100 | |
| TOTAL | 95/5 | TOTAL | 100 | |
| 20. How was the behavior professional; 3. Very friend | | n you received the servi | ce? 1.Correct and professional; 2. Friendl | |
| Tirana | 77/23/0 | Tirana | 100/0/0 | |
| Provinces | 56/37/8 | Provinces | 89/11/0 | |
| TOTAL | 64/31/5 | TOTAL | 92/8/0 | |
| 21. Did the Bank employee tried to: 1. Inform you about the new products of the Bank; 2. Give / sell you a credit / debit ca Inform you about the credit products; 4. Inform you inform on e-banking and its services; 5. He did not inform me of anything | | | | |
| Tirana | 9/3/6/0/83 | Tirana | 33/0/33/0/33 | |
| Provinces | 12/92/2/75 | Provinces | 7/0/0/0/83 | |
| TOTAL | 11/7/3/1/78 | TOTAL | 22/0/11/0/67 | |
| 22. What was the response you received from the Rank ampleyee when you requested a conv of your account transactions? 1. S. | | | | |

22. What was the response you received from the Bank employee when you requested a copy of your account transactions? 1. S you immediately; 2. Referred to Customer Service

| Tirana | 67/33 | Tirana | NO DATA | |
|---|-------|-----------|---------|--|
| Provinces | 74/26 | Provinces | NO DATA | |
| TOTAL | 71/29 | TOTAL | NO DATA | |
| 23. Is the banking document you received clear and understandable? YES/NO | | | | |
| Tirana | 100/0 | Tirana | NO DATA | |

| Tirana | 100/0 | Tirana | NO DATA |
|-----------|-------|-----------|---------|
| Provinces | 55/45 | Provinces | NO DATA |
| TOTAL | 76/23 | TOTAL | NO DATA |

24. When you go to the Customer Service desk, what is the employee's behavior like? 1. Correct, professional, and satisfactor your needs; 2. Friendly, asking you for information to understand your needs; 3 In a hurry, give the impression that he was finish work with you very quickly

| Tirana | 71/15/14 | Tirana | 40/40/20 |
|-----------|----------|-----------|----------|
| Provinces | 62/30/8 | Provinces | 53/29/18 |
| TOTAL | 66/24/10 | TOTAL | 50/32/18 |

25. What do you think of the Customer Service employee? 1. In order and pleasant; 2. Properly dressed; 3. Pleasant colors and fixing; 4. Badly dressed and smelly / over perfumed

| Tirana | 71/15/14/0/0 | Tirana | 60/40/0/0/0 |
|-----------|--------------|-----------|-------------|
| Provinces | 78/17/0/5/0 | Provinces | 82/18/0/0/0 |
| TOTAL | 73/20/1/6/0 | TOTAL | 68/32/0/0/0 |

26. When looking for account type' information, what is the impression you get? 1. The employee is informed about all tyl accounts; 2 The employee is not very clear with his explanations; 3 The employee seems unprepared for the explanation proposes to read the leaflets; 4. Expresses inability to respond to your request and directs you to another bank

| Tirana | 89/7/4/0 | Tirana | 75/0/25/0 |
|-----------|-----------|-----------|-----------|
| Provinces | 76/14/8/2 | Provinces | 82/18/0/0 |
| TOTAL | 81/12/6/1 | TOTAL | 80/13/7/0 |

27. When you receive account information, does he / she propose you to open an account? YES/NO

| Tirana | 52/48 | Tirana | 25/75 |
|-----------|-------|-----------|-------|
| Provinces | 47/53 | Provinces | 56/44 |
| TOTAL | 49/51 | TOTAL | 46/54 |

28. If so, was her/ his proposal valid in the context of the conversation and request you had? YES/NO

| Tirana | 64/36 | Tirana | 100/0 |
|-----------|-------|-----------|-------|
| Provinces | 51/49 | Provinces | 71/29 |
| TOTAL | 56/44 | TOTAL | 75/25 |

29. When looking for Loans information, what is the impression you get? 1. He / she is informed about all types of loans; 2 He / not very clear with his / her explanations; 3 He / she seems unprepared for the explanations, and he / she proposes to rea leaflets; 4. Expresses inability to respond to your request and directs you to another bank

| Tirana | 77/9/14/0 | Tirana | 100/0/0/0 |
|-----------|------------|-----------|-----------|
| Provinces | 66/17/11/6 | Provinces | 100/0/0/0 |
| TOTAL | 71/14/12/3 | TOTAL | 100/0/0/0 |

30. When you receive information on Loans, does the employee make a proposal to apply for a loan? YES/NO

| Tirana | 45/55 | Tirana | 50/50 |
|-----------|-------|-----------|-------|
| Provinces | 46/54 | Provinces | 78/22 |
| TOTAL | 45/55 | TOTAL | 69/31 |

31. If so, was her proposal valid in the context of the conversation and the request you had? YES/NO

| Tirana | 45/55 | Tirana | 100/0 |
|-----------|-------|-----------|-------|
| Provinces | 41/59 | Provinces | 88/13 |

| TOTAL | 43/57 | TOTAL | 90/10 | | |
|---|--|----------------------------|---|--|--|
| 32. When looking for credit/debit card information, what is your impression? 1. The employee is informed about all tyl credit/debit cards; 2. The employee is not very clear with his explanations; 3 The employee seems unprepared for the explana and proposes to read the leaflets; 4. Expresses inability to respond to your request and directs you to another bank | | | | | |
| Tirana | 83/13/4 | Tirana | 67/0/33 | | |
| Provinces | 35/49/16 | Provinces | 75/25/0 | | |
| TOTAL | 53/36/11 | TOTAL | 71/14/14 | | |
| 33. When you receive credit | / debit card information, does | the employee propose to p | rovide you with a credit / debit card? YES | | |
| Tirana | 53/47 | Tirana | 25/75 | | |
| Provinces | 35/65 | Provinces | 60/40 | | |
| TOTAL | 41/59 | TOTAL | 44/56 | | |
| 34. If yes, was her proposal | valid in the context of the conv | ersation and request you h | ad? YES/NO | | |
| Tirana | 65/35 | Tirana | 100/0 | | |
| Provinces | 33/67 | Provinces | 60/40 | | |
| TOTAL | 44/56 | TOTAL | 67/33 | | |
| transfers; 2 The employee i | | ng; 3. The employee seems | n: 1. The employee is informed about all ty s unprepared for the explanations and pro to another bank | | |
| Tirana | 84/16/0/0 | Tirana | 100/0/0 | | |
| Provinces | 63/29/8/0 | Provinces | 83/0/17 | | |
| TOTAL | 70/25/5/0 | TOTAL | 88/0/12 | | |
| | 36. When you received information on money / fund transfers, did the employee propose you to apply for the services provid this Bank for transfers? YES/NO | | | | |
| Tirana | 65/35 | Tirana | 50/50 | | |
| Provinces | 44/56 | Provinces | 20/80 | | |
| TOTAL | 52/48 | TOTAL | 29/71 | | |
| 37. When you received information on money / fund transfers, did the employee explained you about the benefits you have fro Bank's transfer service? YES/NO | | | | | |
| Tirana | 63/37 | Tirana | 0/100 | | |
| Provinces | 42/58 | Provinces | 20/80 | | |
| TOTAL | 50/50 | TOTAL | 29/71 | | |
| 38. When looking for information on alternative payments through E-banking (telephone, internet, etc.), what is your impression The employee is informed about all types of alternative services; 2. The employee is not very clear with his explanations; a employee seems unprepared for the explanations and proposes to read the leaflets; 4. Expresses inability to respond to your read emphasizes the negative aspects of E-Banking. | | | | | |
| Tirana | 91/9/0/0 | Tirana | 75/0/25/0 | | |
| Provinces | 73/21/3/3 | Provinces | 50/50/0/0 | | |
| TOTAL | 80/16/2/2 | TOTAL | 67/17/17/0 | | |
| | | | | | |

39. When requesting information on alternative payments (telephone payments, internet, etc.), did the employee propose y apply for E-BANK? YES/NO

| Tirana | 64/36 | Tirana | 75/25 |
|-----------|-------|-----------|-------|
| Provinces | 55/45 | Provinces | 0/100 |
| TOTAL | 58/42 | TOTAL | 33/67 |

40. When requesting information on alternative payments (telephone, internet, etc.), did the employee explained the benefit have from E-BANK? YES/NO

| Tirana | 73/27 | Tirana | 75/25 |
|-----------|-------|-----------|-------|
| Provinces | 59/41 | Provinces | 0/100 |
| TOTAL | 64/36 | TOTAL | 33/67 |